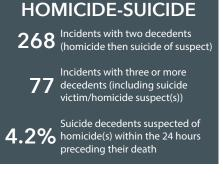
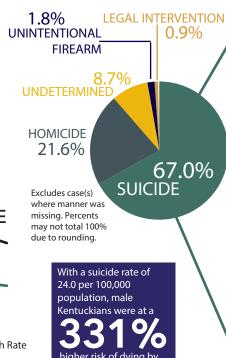
Kentucky Violent Death Reporting System (KYVDRS) Special Report:

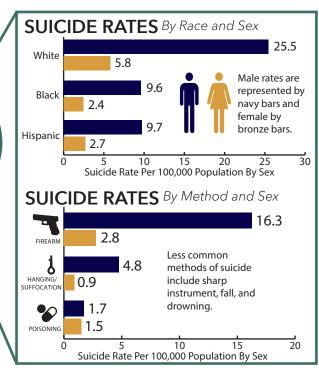
# Suicide in Kentucky, 2005-2017

Case Definition	Deaths of Kentuckians resulting from intentional self-directed violence in Kentucky
Victims	8,260 (67.0%) of violent deaths for which manner was reported
Kentucky's Rate	14.6 per 100,000 population

#### MANNER OF VIOLENT DEATHS IN KENTUCKY







#### 30 F KENTUCKY'S SUICIDE **RATE OVER TIME** Rate Per 100,000 Populatior Suicide Rate **Total Violent Death Rate** 2007 2009 2013 2015 2017 Year

## **SUICIDE CIRCUMSTANCES IN KENTUCKY**By Sex and Age Group, When Circumstances Were Known

Older Adult (65+):

45% Depressed mood

57% Physical health problem

28% Current mental health problem

suicide compared to

per 100,000).

female Kentuckians (5.6

47% Physical health problem 44% Depressed mood

43% Depressed mood 41% Current mental health problem 44% Current mental health problem 34% History of mental health treatment 34% History of mental health treatment 29% Current mental health treatment

**FEMALE** 

33.4%

Percents may not total 100% due to rounding. 27.3%

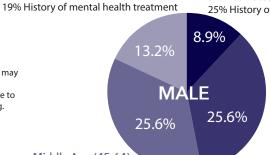
#### Youth/Young Adult (10-24):

36% Depressed mood

33% Current mental health problem

31% Intimate partner problem

25% History of mental health treatment



#### Middle Age (45-64):

52% Current mental health problem

47% Depressed mood

36% History of mental health treatment 30% Current mental health treatment

#### Adult (Ages 25-44):

Youth/Young Adult (10-24):

48% Current mental health problem

44% Depressed mood

38% History of mental health treatment

32% Current mental health treatment

#### Middle Age (45-64):

42% Depressed mood

34% Current mental health problem

24% Physical health problem

23% History of mental health treatment

#### Adult (Ages 25-44):

41% Intimate partner problem

41% Depressed mood

34% Current mental health problem

28% Substance abuse (other than alcohol)

All rates in this profile are based on the number of resident deaths that occured per 100,000 resident population. Populations were sourced from CDC WONDER.



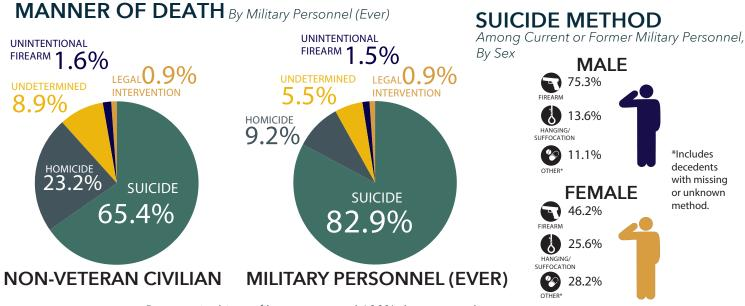




#### RATE OF SUICIDE AMONG KENTUCKY RESIDENTS, 2005-2017



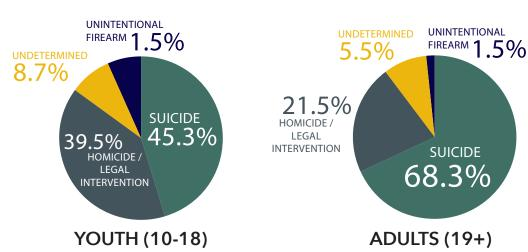
### SUICIDES OF CURRENT OR FORMER MILITARY PERSONNEL



Percents in this profile may not total 100% due to rounding.


### SUICIDES IN **YOUTH** (10-18)

### MANNER OF DEATH By Age Group



#### **SUICIDE METHOD**

Among Youth (10-18), By Sex



All rates in this profile are based on the number of resident deaths that occured per 100,000 resident population. Populations were sourced from CDC WONDER.



